



Basic Flow rate Indicator / Totalizer

with analog and pulse signal outputs





The basic indicators of the B-Series have all the benefits you may expect from a Fluidwell product: It's durable, reliable and very easy to operate. For more advanced functionality we recommend our D-, E-, Fand N-Series.

Advantages

- Durable IP65 (Type4) field, wall or meter mount enclosure.
- Intuitive "Know one, know them all!" configuration menu, saving time, cost and aggravation.
- Compact design.
- Competitve pricing in bigger quantites.
- Design your own branded product with several enclosure customization options.

Features

- Displays instantaneous flow rate, total and accumulated total.
- Clear 12mm(0.5") numeric and 7mm(0.3") alphanumeric digits.
- All info at a glance with clear alphanumerical display.
- Bright LED backlight.
- The B-Smart accepts the basic sensor input signals: Reed-switch, Namur, NPN, PNP, Sine wave (coil).
- Loop powered 4 20mA output according to flow rate.
- Scaled pulse output according to accumulated total.
- Power requirements: Lithium AA battery, output loop powered and 10 30V DC.
- Sensor supply: 8.2V DC.
- Auto backup of settings and running totals.
- One 20mm and two 16mm knock-out hole cable entries.



Introduction

The B-Smart flow transmitter is the most advanced model in our B-Series, complete with pulse and analog output signals. The display shows flow rate, total and accumulated total. On-screen engineering units are easily configured from a comprehensive selection.

Display

The main process information is displayed with 7 digits (12mm, 0.47") to show flow rate, total or accumulated total. The 7 alpha-numeric digits (7mm, 0.28") are used for the flow rate measurement units and the clear setup menu messages. For good readings in full sunlight and darkness, the B-Smartis provided with a bright backlight.

Configuration

The B-Series uses the same highly appreciated configuration structure of our Fluidwell product series. Each setting is clearly indicated with an alphanumerical description, which avoids confusing abbreviations. Once familiar with one B-series product, you will be able to program all models in all series without a manual. In other words: know one, know them all.

Analog output

The flow rate is transmitted with the 4 - 20mA output signal. The B-Smart can even be powered via the loop-current.



Pulse outputs

A scaled pulse output is available according the accumulated total. The pulse length can be set to 5msec or 100msec. The output is a passive NPN signal.

Power requirements

Several power inputs are available to supply the B-Series and sensor. The B-Smart can be powered with a single 3,6V lithium AA battery or loop powered via the analog output. The basic 10 - 30V DC power supply can supply the B-Smart including the backlight and offers an 8.2V DC sensor supply.



All info at a glance



Easy to install



Easy to program



Know one know them all!



Reliable




User-friendly



Overview application B-Smart

Basic flow measurement where re-transmission of the flow rate and/or totalizer functions is required. The B-series offers you an economical solution for common industrial applications. Nothing more, nothing less. For intrinsically safe applications we offer our rugged, field mount F-Series indicators, for explosion proof applications we offer our E-Series indicators and for panel mount applications we offer our D-Series indicators.



Flowmeter input

Signal input

The B-Smart accepts the basic flowmeter input signals: Namur, Reed-switch, NPN, PNP and Sine wave (coil). The input signal type can easily be selected in the configuration menu

Type of signal	Resistance	Low Pass filter (LP)	Max. frequency	Max. frequency Low Pass filter (LP)	Min. amplitude P-P	Remark
NPN	100kΩ pull-up		6 kHz Threshold 1.2V			Open collector
REED		1MΩ pull-up		120Hz		
PNP	47KΩ pull-down		6kHz Threshold 1.2V			
NAMUR	820Ω pull-down		4kHz	-		External power required
COIL	-	-		-	90mV _{pp}	Default sensitivity



Enclosures

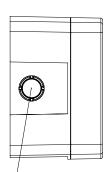
The smart design of the rugged IP65 (Type4) GRP enclosure ensures optimal advantages for various mounting possibilities. The B-Smart can be field or wall mounted or directly on the flowmeter.

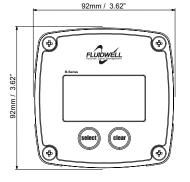
The standard enclosure will be delivered as follows:

- Blue GRP back cover.
- White GRP front cover with blue polyester front foil and Fluidwell logo.

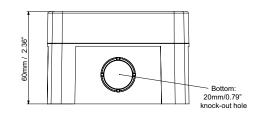
Dimensions enclosure

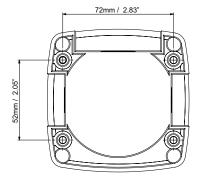
GRP field mount enclosure





/ Left + right: 16mm/0.63" knock-out hole






Terminal connections B-Smart

	5	art	
FL	OWMET	ER	SENSOR SUPPLY
\square	\bigcirc	\bigcirc	\bigcirc
1	2	3	4
Coil			
1	ζ	ک	8.2V + ↓
Reed sw	itch / NP	N	
1	+↓		8.2V +↓
PNP			
<u> </u>	- †	³∨ + ↓	8.2V +↓
Namur			
<u> </u>	-†		8.2V +↓

B-Smart display example



Customization options

- Fluidwell blue polyester front foil without logo.
- Custom front foil options. (2, 3, 4 or 5 colors).
- Custom front/back cover color.
- Customized manual cover.
- Customized technical label.
- Customized package label.

ANALOG OUTPUT

6

I+**†**

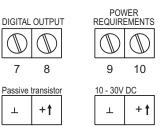
4-20mA, loop powered

T

5

IТ







Technical specifications B-Smart

Display

Туре	High intensity transflective numeric and
	alphanumeric LCD, with white LED backlight.
Dimensions	54 x 29mm (2.13" x 1.14").
Digits	Seven 12mm (0.47") and seven 7mm (0.28")
	digits Various symbols and measuring units.
Refresh rate	During operation 8 times/sec, it will
	automatically switch to 1 time/sec after 30 sec
	without operation.
-	

Operating temperature

Ambient -20°C to +60°C (-4°F to +140°F).

Power requirements

Basic supply	10 - 30V DC. Standard consumption: P _{max} . 60mW.
	With backlight: P _{max} . 435mW.
	With backlight + sensor supply: P _{max} . 735mW.
Note	The basic power supply will also supply the
	backlight or the 8.2V DC sensor supply.
Battery	1 x 3.6V AA Lithium battery - life-time depends
	upon settings and configuration - up to approx.
	2 years.
Loop powered	Loop powered, analog output. 12 - 30V DC. 3.3
	- 21.7mA according Namur NE45. Imax = 22mA.
	Consumption max. 660mW @ 0 Ohm
	(22mA @ 30VDC).

Sensor excitation

Terminal 3	3V DC for pulse signals and 1.2V DC for coil
	pick-up, I _{out} max. 100µA.
Note	This is not a real sensor supply. Only suitable for
	sensors with a very low power consumption like
	coil.
Terminal 4	8.2V DC, I _{out} t max. 10mA, requires 10-30V DC
	supply.

Data protection

Туре	Non-volatile backup of all settings. Backup of
	running totals every minute. Data retention at
	least 10 years.
Password	Configuration settings can be password protected.

Directives & Standards

EMC	Directive 2014/30/EU, FCC 47 CFR part 15.
Low voltage	Directive 2014/35/EU
RoHS	Directive 2011/65/EU
IP & NEMA	EN 60529 & NEMA 250

Enclosure

Material	GRP, IP65 (Type4), UV-resistant and flame retardant.
Window	Polycarbonate window.
Sealing	EPDM gasket.
Control keys	Two industrial micro-switch keys.
Dimensions	92 x 92 x 60mm (3.62" x 3.62" x 2.36") - W x H x D.
Weight	200 gram / 0.44 lbs.

Terminal connections

Туре	Removable plug-in terminal strip. Wire max.		
	1.5mm ²		
Signal input	ts - Flowmeter		
Pulse inputs	Coil / sine wave (sensitivity: 80mVpp), NPN,		
	PNP, reed-switch, Namur.		
Frequency	Minimum OHz - maximum 6kHz for total and		
	flow rate. Maximum frequency depends on signal		
	type and internal low-pass filter. E.g. reed-switch		
	with low-pass filter: max. frequency 120Hz.		
K-Factor	0.000010 - 9,999,999 with variable decimal position.		

Signal outputs - Digital output

Function	Pulse output - transmitting accumulated total.
Frequency	User definable: 100Hz (5msec) or 5Hz (100msec).
Output type	One passive transistor output (NPN) - not
	isolated. 300mA, max. 30V.

Signal outputs - Analog output

Function	Transmitting flow rate.	
Output type	Loop powered, analog output. 12 - 30V DC.	
	3 - 22mA according Namur NE45.	
Accuracy	10 bit. Error 0.5% of full scale and temperature	
	range. Analog output signal can be scaled to any	
	desired range.	
Liftoff voltage	12V.	
Liftoff voltage	Typical 5000hm @ 24V. Max. 8000hm	

Operator functions

• Flow rate.
• Total.
 Accumulated total.
 Reset total by pressing the CLEAR-key twice.

Total

Digits	7 digits.
Units	L, m³, US gal, igal, Oil bbl, kg, lb or none.
Decimals	0 - 1 - 2 or 3.
Note	Total can be reset to zero.

Accumulated total

Digits	7 digits.
Units / decimals	According to selection for total.
Note	Can not be reset to zero.

Flow rate

Digits	7 digits.
Units	mL, L, m ³ , g, kg, ton, US ton, US gal, igal, Oil bbl, lb, cf or none.
Decimals	0 - 1 - 2 or 3.
Time units	/sec - /min - /hr - /day.



Fluidwell bv T: +31 (0) 413 - 343 786 E: displays@fluidwell.com www.fluidwell.com

Important: specifications are subject to change without notice. Copyright: Fluidwell bv - 2019 - B_SMART-DATA-EN-V1906